Wheel Decide



Tri-C Faculty User Guide



Contents

Contents

Getting To Wheel Decide	3
1. Search Engine	3
2. Website	3
Modify Wheel Settings	4
Wheel Builder	
Browse Wheel	4
Paste List	4
Title	5
Advanced Options	5
Apply Wheel Changes	5
Save Wheel	6
Reset Wheel To Original	6

Getting To Wheel Decide

There are two ways to get to Wheel Decide

1. Search Engine

On your preferred search engine, search: "Wheel Decide"

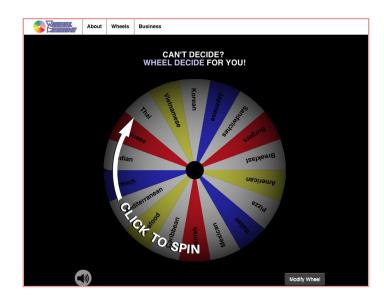
Click on the link titled, "Wheel Decide"



2. Website

Go to http://wheeldecide.com

This is what your screen should show, once the website has loaded.



Modify Wheel Settings

Near the bottom right corner of the wheel, there is a dark gray and white button that's labelled, "Modify Wheel." Click this to change setting of the wheel and input your choices you'd like the wheel to choose from (Names, activities, etc.)



Wheel Builder

Here, you can input choices for the wheel to choose from.

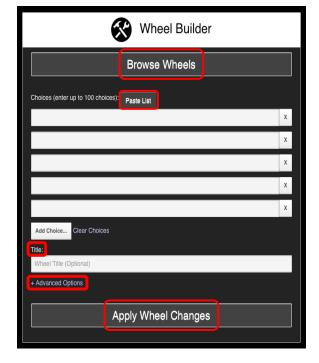
Browse Wheel

There are different wheels to use, created and used by other users, located here.

Paste List

In "Paste List," you can paste a list, that was previously created.

Or you can type in your choices.
Separate choices by selecting the "Enter" key on the keyboard to put one choice below the other.



Title

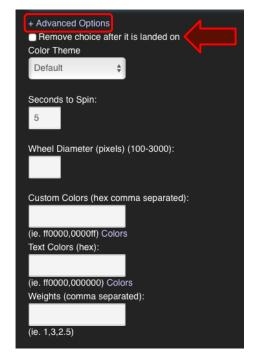
To title your wheel, click the textbox under the Choices textboxes and type in what you'd like to title your wheel. There is a small text above the textbox labeled "Title."



Advanced Options

Under "+ Advanced Options" are detailed settings that can change many things with the wheel.

Remove Choice After It Is Landed On This setting takes off choices that have been previously landed on.



Apply Wheel Changes

When you are satisfied with your adjustments, click the gray button labeled "Apply Wheel Changes" to save your changes.

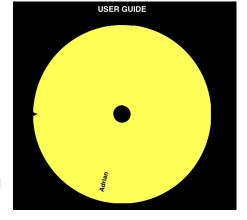
You can re-adjust settings if you have saved by clicking the "Modify Wheel" setting.

Save Wheel

To save your wheel and be able to go back to the same wheel without having to start from scratch, copy and save the URL of your wheel.

Reset Wheel To Original

When using the option "Remove Choice After It Is Landed On", The wheel will reset once the last choice is selected and you attempt to spin again.



1. Last Choice; Spinning



2. The last choice is chosen

